218 Donna Lea Bathroom Remodel



Looking in



Night-time lighting, fluorescent



back to the mirror







back to the window, note laundry chute to left full extent of "banjo" counter

BEFORE

Scooby drinking from the sink. Note mirrored cabinet above.

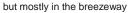
The bathroom remodel started on Tue December 20th with demolition by the contractor and plumber.



The truck from NYK&B delivered materials ~9,



placing some in the kitchen,



from where I'd cleared my 30-something boxes and neatly placed them in the basement on the metal racks left behind by the sellers.



Mittens inspecting



Exterior and interior walls not insulated old faucets





Puppy inspecting

and was able to remedy problems in several exterior lights. He also installed



On Wed 21st, the electrician re-wired the bathroom,



and next to the front door

a new lantern above the garage that I had picked up from the local Anzalone Electric (referred by my interior designer and Michele) -- having had bad experience ordering light fixtures on-line I was determined to buy local. I had to make a run for light bulbs -- it was pretty sobering buying LED versions that might outlast me! The plumber and contractor set the tub





and insulated the walls, interior walls for sound and exterior for temperature.





On Thu 22nd, the drywaller roughed the walls

and ceiling,



with the contractor there half the day. The electrical inspector came. On Fri 23rd, it was only my contractor, who laid



He also set the cabinets, sink and vanity.

the flooring, deciding on a nice pattern we hadn't determined in advance.



My designer came at 11 to check the progress and finalize paint decisions. On Christmas Eve, the contractor came to set up the drywaller, who finished in about half a day. I texted my designer to phone in the paint order so the contractor could start first thing Monday.

The day after Christmas, I drove to Sherwin Williams at 7am to pick up paint. The contractor painted from about 8:30 - 3. I noticed that the bathroom vanity had a different door configuration than the last sketch, and was told that to obtain the 15% off cabinets the only option was 2 deep cabinets, rather than 2 shallow and 1 deep. On Tue



27th, the electrician arrived at 10:20 and installed the Seagull Oslo fixture (with dimmer) above the vanity,

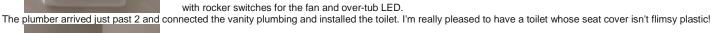
and the heatlamp / fan



unit (one bulb defective).

10 Mir

The analog timer for the heat lamp was not going to fit, so the electrician installed a push-button timer





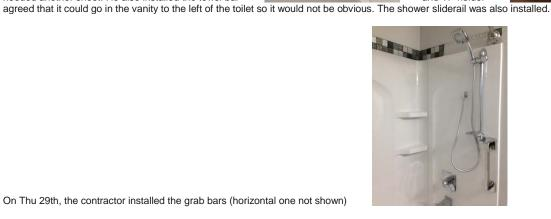
On Wed 28th, the contractor set the decorative tile





above the tub, only to realize we

- my designer



and TP holder

On Thu 29th, the contractor installed the grab bars (horizontal one not shown)

needed another sheet. He also installed the towel bar



mirror, curved shower curtain rod, **Particular** and caulked. I am thrilled that the mirror made it off and back on so well, including the little plastic flowers that surround the screws -- a little tribute to the bathroom of old. The contractor noted that the date 1958 was written on the back. He said "that's older than me." The designer said "that's older than me." I was the lone dissenter. Having that mirror run the entire length from the floor-to-ceiling cabinets to the wall makes the small bathroom feel so much larger. I discovered that night the interesting shadows that result from the various lighting reflections.



The paint color also is super interesting amid different lighting. That night I ordered door levers (on sale at Home Depot online) having decided with my designer that the plates could be round and not square.



On Fri 30th, the contractor came to install the new heating vent,

and I went through a post-project checklist. Scooby approved of





the new sink -- the water doesn't have to slide down his face to pool on the drain.

In recent weeks Scooby has learned to drink straight from the faucet ;-) Plantation shutter installed March 10th. The slats cast really interesting shadows throughout the room! My designer found a shower curtain, bathmat, and accent towels



The last piece was the guest towels: they are laundered and ready for your visit!

Finis!